

Technical Data Data Sheet N2249, Rev. C





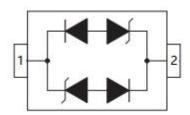
SD03LCC THRU SD24LCC TVS ARRAY



Features

- Protects 3.3, 5, 8, 12, 15, 18, 24V Components
- 350 Watts Peak Pulse Power per Line (tp = 8/20µs)
- Bidirectional Configurations
- Replacement for MLV (0805)
- Protects One Power or I/O Port
- Low Clamping Voltage
- Terminals finish: 100% Pure Tin
- "-A" is an AEC-Q101 qualified device
- This is a Pb-free Device
- All SMC parts are traceable to the wafer lot
- Additional testing can be offered upon request

Schematic & Pin Configuration



Application

- Ethernet 10/100/1000 Base T
- Cellular Phones
- Handheld Wireless Systems
- Personnal Digital Assistant (PDA)
- USB Interface
- Pagers peripherals

Maximum Ratings@TA=25° C unless otherwise specified

Parameter	Symbol	Value	Units
Peak Pulse Power (tp=8/20 μ s)	P _{pp}	350	W
Operating Temperature	TJ	-55 to 150	° C
Storage Temperature	T _{STG}	-55 to 150	° C

Electrical Characteristics@TA=25°C unless otherwise specified

Part Name	Marking Code	Stand-off Voltage Vwm (v) Max	Breakdown Voltage V₅ℝ @1mA (V) Min	Clamping Voltage Vc @ 1 A (V) Max	Clamping Voltage Vc @ I _{PP} (V) Max	Peak Pulse Current (tp=8/20us) I _{PP} (A)	Leakage Current Ir @Vwm (uA) Max	Capacitance (f=1MHz) @0V (pF) Max
SD03LCC	03LCC	3.3	4	7	19	20	5	8
SD05LCC	05LCC	5	6	9.8	18.3	17	5	8
SD08LCC	08LCC	8	8.5	13.4	18.5	17	2	8
SD12LCC	12LCC	12	13.3	19	28.6	11	1	8
SD15LCC	15LCC	15	16.7	24	31.8	10	1	8
SD18LCC	18LCC	18	20	29	45	8	1	8
SD24LCC	24LCC	24	26	43	56	6	1	8

- China Germany Korea Singapore United States
 - http://www.smc-diodes.com sales@ smc-diodes.com •

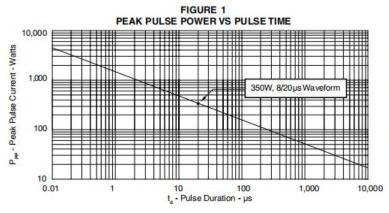


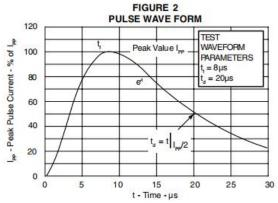
Technical Data Data Sheet N2249, Rev. C





Ratings and Characteristics Curves



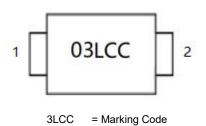


Ordering Information

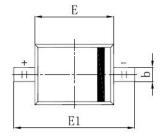
Device	Package	Shipping
SD03LCC THRU SD24LCC	SOD-323 (Pb-Free)	3000pcs / reel
SD03LCCTR THRU SD24LCCTR	SOD-323 (Pb-Free)	3000pcs / reel

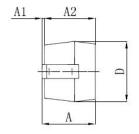
For information on tape and reel specifications, including part orientation and tape sizes, please refer to our tape and reel packaging specification.

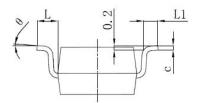
Marking Diagram



Mechanical Dimensions SOD-323







OVMBOL	Millim	neters	Inches		
SYMBOL	MIN.	MAX.	MIN.	MAX.	
Α	-	1.000	-	0.039	
A1	0.000	0.100	0.000	0.004	
A2	0.800	0.900	0.031	0.035	
b	0.250	0.350	0.010	0.014	
С	0.080	0.150	0.003	0.006	
D	1.200	1.400	0.047	0.055	
Е	1.600	1.800	0.063	0.071	
E1	2.500	2.700	0.098	0.106	
L	0.475 REF.		0.019 REF.		
L1	0.250	0.400	0.010	0.016	
θ	0°	8°	0°	8°	

- China Germany Korea Singapore United States
 - http://www.smc-diodes.com sales@ smc-diodes.com •

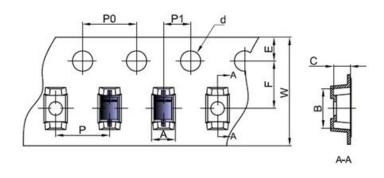


Technical Data Data Sheet N2249, Rev. C





Carrier Tape Specification SOD-323



SYMBOL	Millimeters			
STWIDUL	Min.	Max.		
В	2.85	2.95		
С	1.20	1.30		
d	1.40	1.60		
E	1.65	1.85		
F	3.40	3.60		
Р	3.90	4.10		
P0	3.90	4.10		
P1	1.90	2.10		
W	7.90	8.30		

DISCLAIMER:

- 1- The information given herein, including the specifications and dimensions, is subject to change without prior notice to improve product characteristics. Before ordering, purchasers are advised to contact the SMC Diode Solutions sales department for the latest version of the datasheet(s).
- 2- In cases where extremely high reliability is required (such as use in nuclear power control, aerospace and aviation, traffic equipment, medical equipment, and safety equipment), safety should be ensured by using semiconductor devices that feature assured safety or by means of users' fail-safe precautions or other arrangement.
- 3- In no event shall SMC Diode Solutions be liable for any damages that may result from an accident or any other cause during operation of the user's units according to the datasheet(s). SMC Diode Solution assumes no responsibility for any intellectual property claims or any other problems that may result from applications of information, products or circuits described in the datasheets.
- 4- In no event shall SMC Diode Solutions be liable for any failure in a semiconductor device or any secondary damage resulting from use at a value exceeding the absolute maximum rating.
- 5- No license is granted by the datasheet(s) under any patents or other rights of any third party or SMC Diode Solutions.
- 6- The datasheet(s) may not be reproduced or duplicated, in any form, in whole or part, without the expressed written permission of SMC Diode Solutions.
- 7- The products (technologies) described in the datasheet(s) are not to be provided to any party whose purpose in their application will hinder maintenance of international peace and safety nor are they to be applied to that purpose by their direct purchasers or any third party. When exporting these products (technologies), the necessary procedures are to be taken in accordance with related laws and regulations..